# New releases for Unnati Version 1.1.8





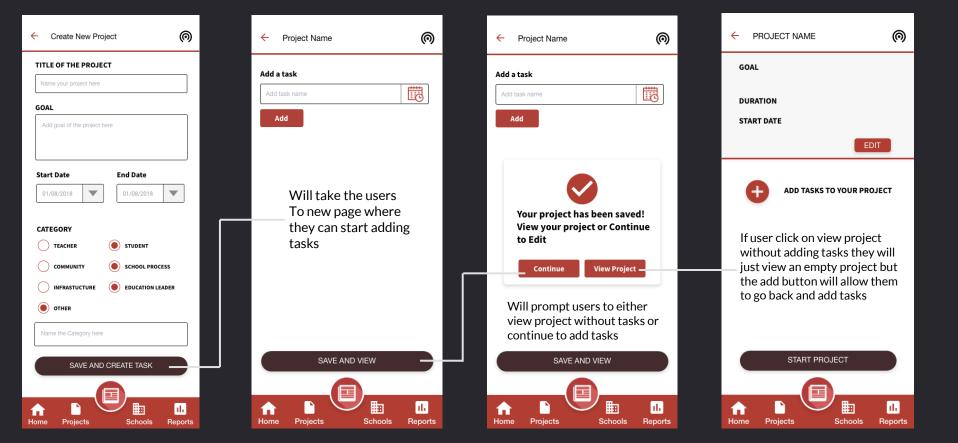




The new Homepage of Unnati consists of

- Create Project Will allow users to create their own
- Library List of pre-designed improvement projects in different categories
- Open Tasks Will show tasks and task based status to users
- My Reports Will consist of Monthly and Quarterly reports of the improvement projects
- Active projects Current projects taken up by the users



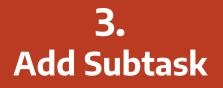






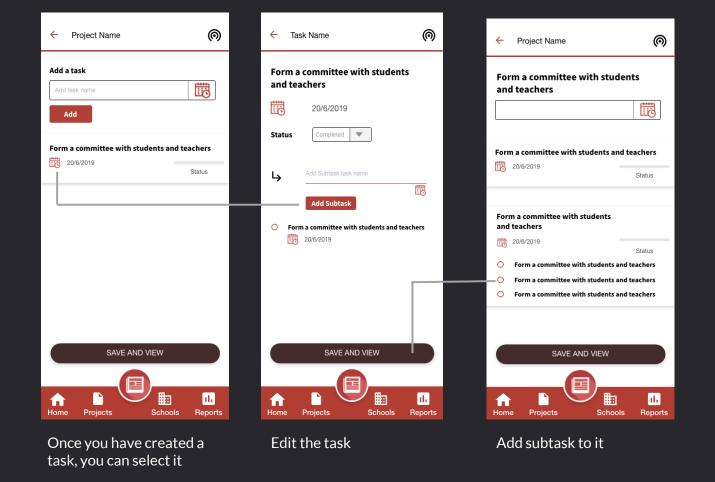


← PROJECT NAME ()	← Project Name	0	← Project Name 🔘
GOAL	Add a task		Add a task Add task name
DURATION	Add		Add
EDIT			Form a committee with students and teachers
ADD TASKS TO YOUR PROJECT			20/6/2019 Status
START PROJECT	SAVE AND VIEW		SAVE AND VIEW
Home Projects Schools Reports	Home Projects School	II. Is Reports	Home Projects Schools Reports
Allows user to Create project and keep adding tasks to their convenience			<b>Calendar</b> takes the <b>end date</b> <b>of the task</b> - Users can add multiple tasks in one go















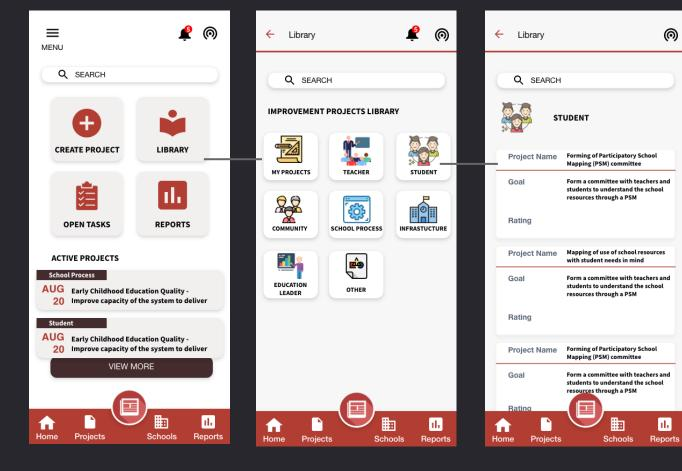
Will allow the user to view and select different improvement projects of various categories

List of Categories :

My Projects - all project created / started by the user

Teacher Student Community School Process Infrastructure Education Leader Other





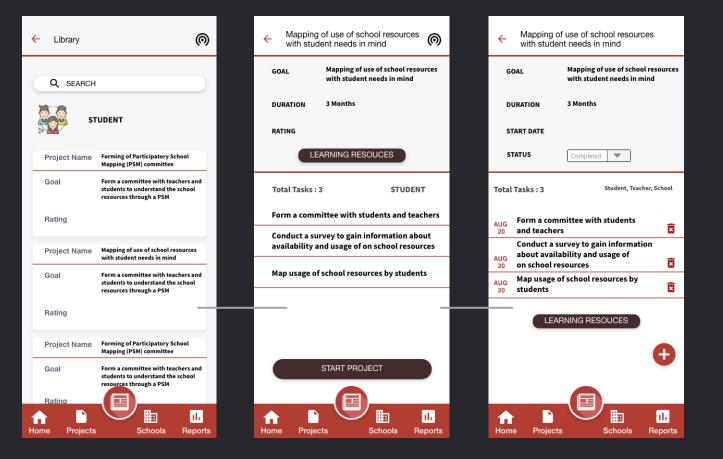
Allows users to view and select pre-designed improvement project from various categories.

My Projects in library will allow user to see improvement projects created by the user









Once user chooses improvement and starts the project - it allows them to create a copy of the project and edit it which will reflect in **My projects in the library** 

Learning Resources tab - takes the users to Bodh where they can find content related to the improvement project






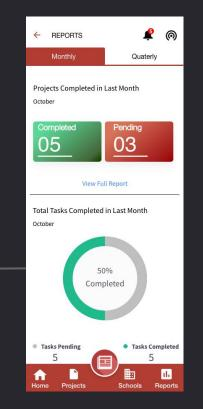


With this upgrade the submission screen is divided in three parts for better understanding of user

# A possible use case:

As a user now you can see your submissions divided in three categories, 'All', 'On-going' and 'Completed'. The observation will appear in order of latest – oldest.







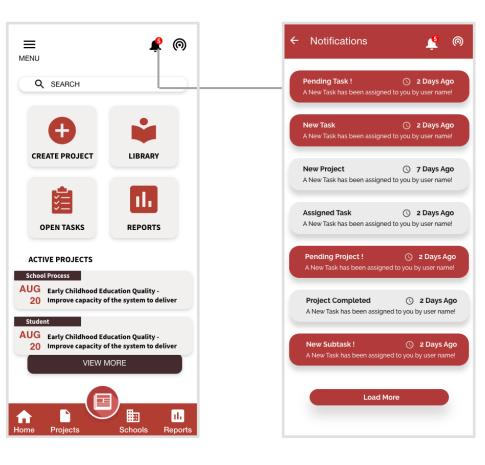
Allows users to View monthly and Quarterly reports of improvement projects







Will allow the user to view notifications on New Projects, New tasks and New subtasks that are assigned to the user, they will also see notifications on Pending Projects Pending Tasks and Pending subtask's

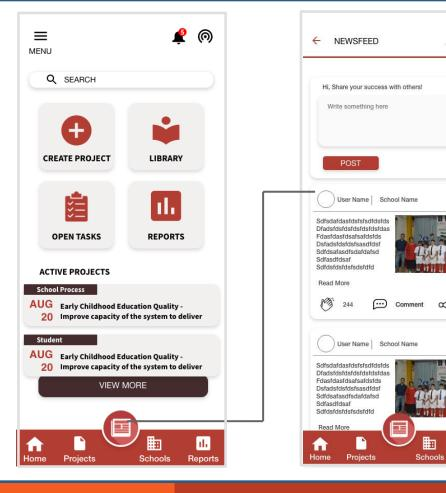








Allows users to Share their success With the community



0

%

Ø

Share

ıl.

Reports



# **THANK-YOU!**

21